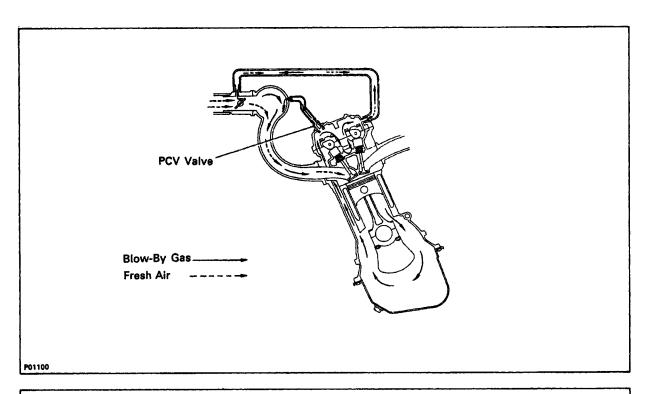
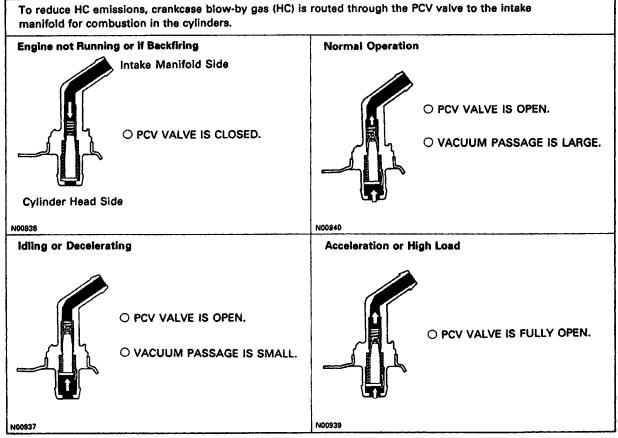
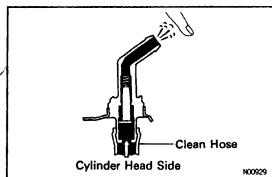
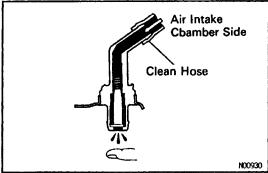
POSITIVE CRANKCASE VENTILATION (PCV) SYSTEM

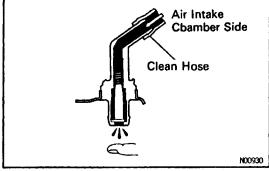
\$0040-0

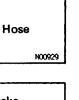






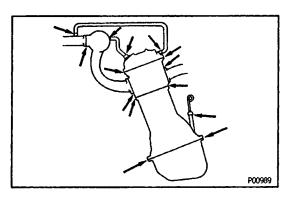






PCV VALVE INSPECTION

- 1. REMOVE PCV VALVE
- 2. INSTALL CLEAN HOSE TO PCV VALVE
- 3. INSPECT PCV VALVE OPERATION
 - (a) Blow into the cylinder head side, and check that air passes through easily.
 - CAUTION: Do not suck air through the valve. Petroleum substances inside the valve are harmful.
 - (b) Blow air into the intake manifold side, and check that air passes through with difficulty. If operation is not as specified, replace the PCV valve.
- 4. REMOVE CLEAN HOSE FROM PCV VALVE
- **5. REINSTALL PCV VALVE**



PCV HOSES AND CONNECTIONS INSPECTION

VISUALLY INSPECT HOSES AND CONNECTIONS Check for cracks, leaks or damage.