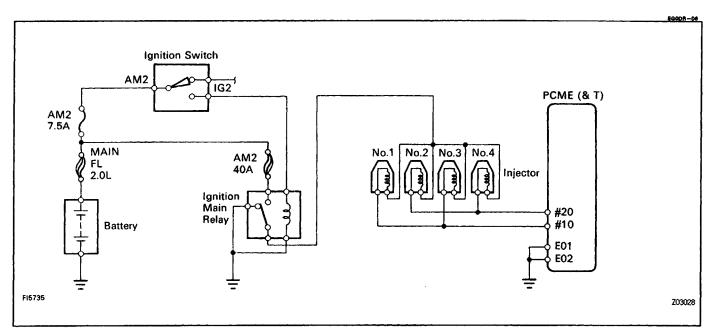

IGNITION MAIN RELAY

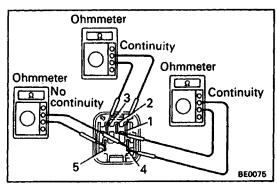


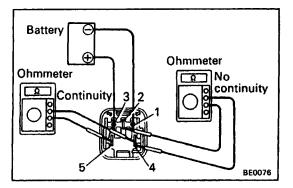


IGNITION MAIN RELAY ("IGN") INSPECTION

6140-01







2. INSPECT IGNITION MAIN RELAY

A. Inspect relay continuity

- (a) Using an ohmmeter, check that there is continuity between terminals 1 and 3.
- (b) Check that there is continuity between terminals 2 and 4.
- (c) Check that there is no continuity between terminals 4 and 5.

If continuity is not as specified, replace the relay.

B. Inspect relay operation

- (a) Apply battery voltage across terminals 1 and 3.
- (b) Using an ohmmeter, check that there is continuity between the 2 and 4.
- (c) Check that there is continuity between terminals 4 and 5.

If operation is not as specified, replace the relay.

3. REINSTALL IGNITION MAIN RELAY