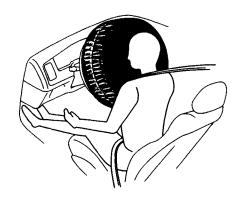
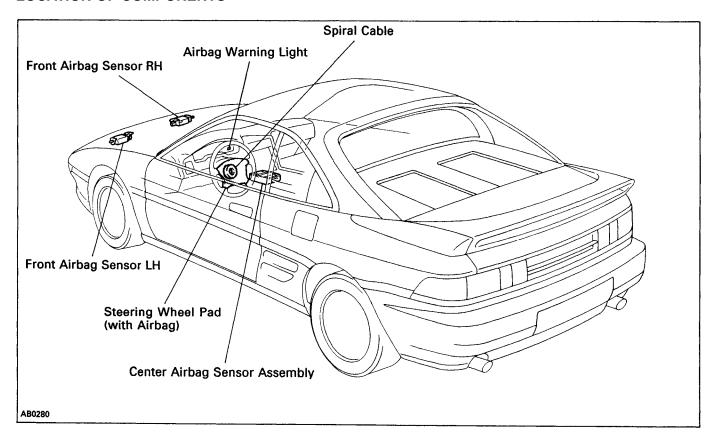
## **DESCRIPTION**

The SRS (Supplemental Restraint System) airbag, together with the seat belt, is designed to help protect the driver. In a collision, the airbag sensors detect the shock, and if the front-to-rear shock is greater than a specified value, an airbag stored in the steering wheel pad is inflated instantaneously to help reduce the shock to the driver.

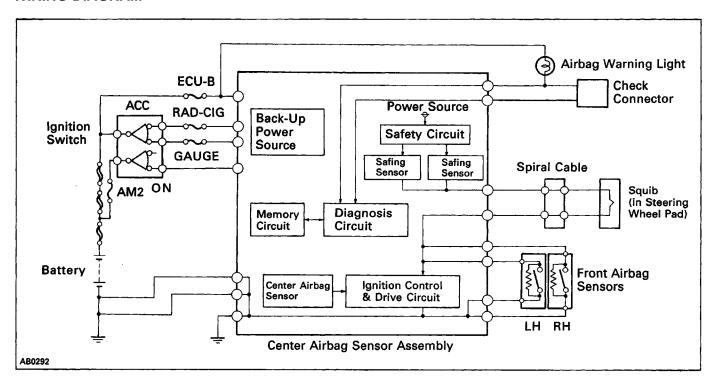


AB0279

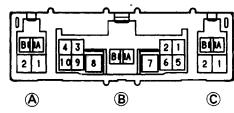
## **LOCATION OF COMPONENTS**



## **WIRING DIAGRAM**



## **CENTER AIRBAG SENSOR ASSEMBLY CONNECTORS**



| Δ | R | n | n | 5 | 5 |
|---|---|---|---|---|---|
|   |   |   |   |   |   |

| Connector   | No. | Symbol          | Terminal Name                         |  |  |
|-------------|-----|-----------------|---------------------------------------|--|--|
| <b>(A</b> ) | 1   | -SL             | LH Front Airbag Sensor (–)            |  |  |
|             | 2   | +SL             | LH Front Airbag Sensor (+)            |  |  |
| <b>B</b>    | 1   | IG₂             | Power Source (AM2 Fuse)               |  |  |
|             | 2   | IG <sub>1</sub> | Power Source (GAUGE Fuse)             |  |  |
|             | 3   | ACC             | Power Source (RAD-CIG Fuse)           |  |  |
|             | 4   | +B              | Battery (ECU–B Fuse)                  |  |  |
|             | 5   | E2              | Ground                                |  |  |
|             | 6   | LA              | Air-bag Warning Light                 |  |  |
|             | 7   | ם               | Squib (–)                             |  |  |
|             | 8   | D+              | Squib (+)                             |  |  |
|             | 9   | Тс              | Diagnosis                             |  |  |
|             | 10  | E <sub>1</sub>  | Ground                                |  |  |
| (C)         | 1   | +SR             | RH Front Airbag Sensor (+)            |  |  |
| <u> </u>    | 2   | -SR             | RH Front Airbag Sensor (-)            |  |  |
| ABC         | Α   | _               | Electrical Connection Check Mechanism |  |  |
|             | В   |                 | Electrical Connection Check Mechanism |  |  |